SMC <u>SANGDEST</u> MICROELECTRONICS

SDUR1060CT

Technical Data Data Sheet N0265, Rev. - **Green Products**

SDUR1060CT ULTRAFAST PLASTIC RECTIFIER

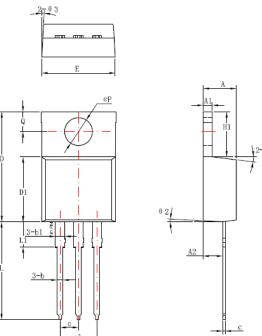
Applications:

- Antiparallel diode for high frequency switching devices
- Anti saturation diode
- Snubber diode
- Free wheeling diode in converters and motor control circuits
- Rectifiers in switch mode power supplies (SMPS)
- Inductive heating and melting
- Uninterruptible power supplies (UPS)
- Ultrasonic cleaners and welders

Features:

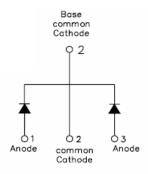
- Ultra-Fast Switching
- High Current Capability
- Low Reverse Leakage Current
- High Surge Current Capability
- Plastic Material has UL Flammability Classification 94V-O
- This is a Pb Free Device
- All SMC parts are traceable to the wafer lot
- Additional testing can be offered upon request





	Dimensions in millimeters			
Symbol	Min	Typical	Max	
Α	4.42	4.57	4.72	
A1	1.17	1.27	1.37	
A2	2.59	2.69	2.89	
b	0.71	0.81	0.96	
b1		1.27		
С	0.36	0.38	0.61	
D	14.94	15.24	15.54	
D1	8.85	9.00	9.15	
Е	10.01	10.16	10.31	
е		2.54		
e1		5.06		
H1	6.04	6.24	6.44	
L	12.7	13.56	13.78	
L1		3.5		
ΦP	3.74	3.84	4.04	
Q	2.54	2.74	2.94	
Θ1		7°		
Θ2		3°		
Θ3		4°		

TO-22AB






Green Products

Technical Data Data Sheet N0265, Rev. -

Marking Diagram:



Where XXXXX is YYWWL

SDUR	= Device Type
10	= Forward Current (10A)
60	= Reverse Voltage (600V)
CT	= Configuration
SSG	= SSG
YY	= Year
WW	= Week
L	= Lot Number

Cautions: Molding resin Epoxy resin UL:94V-0

Ordering Information:

Device	Package	Shipping
SDUR1060CT	TO-220AB	FOres / tube
	(Pb-Free)	50pcs / tube

For information on tape and reel specifications, including part orientation and tape sizes, please refer to our Tape and Reel Packaging Specification.

Maximum Ratings:

Characteristics	Symbol	Condition	Max.	Units
Peak Inverse Voltage	V _{RWM}	-	600	V
Average Forward Current	I _{F (AV)}	50% duty cycle @Tc=100°C, rectangular wave form	10	A
Peak One Cycle Non- Repetitive Surge Current (Per leg)	I _{FSM}	8.3ms, Half Sine pulse	60	A

Weiqi Street, Airport Development Zone, Jiangning District, Nanjing, China 211113 (86) 25-87123907 •
FAX (86) 25-87123900 • World Wide Web Site - http://www.sangdest.com.cn • E-Mail Address - sales@ sangdest.com.cn •



Technical Data Data Sheet N0265, Rev. -

Green Products

Electrical Characteristics:

Characteristics	Symbol	Condition	Max.	Units
Forward Voltage Drop(Per	V _{F1}	@ 5A, Pulse, T _J = 25°C	1.55	V
leg)*	V _{F2}	@ 5A, Pulse, T _J = 125°C	1.45	V
	I _{R1}	$@V_R = rated V_R$	5	μA
Reverse Current*		T _J = 25°C		
	I _{R2}	$@V_R = rated V_R$	500	μA
		T _J = 125°C		
Reverse Recovery Time	t _{rr}	I_F =500mA, I_R =1A,and I_{rm} =250mA	50	ns

* Pulse width < 300 μ s, duty cycle < 2%

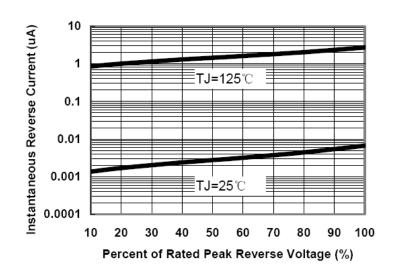
Thermal-Mechanical Specifications:

Characteristics	Symbol	Condition	Specification	Units
Junction Temperature	TJ	-	-55 to +150	°C
Storage Temperature	T _{stg}	-	-55 to +150	°C
Maximum Thermal Resistance Junction to Case	R _{θJC}	DC operation	4.5	°C/W
Approximate Weight	wt	-	2	g
Case Style	TO-220AB			



Green Products

Technical Data Data Sheet N0265, Rev. -



TJ=25℃

Fig.1-Typical Junction Capacitance

Fig.2-Typical Reverse Characteristics

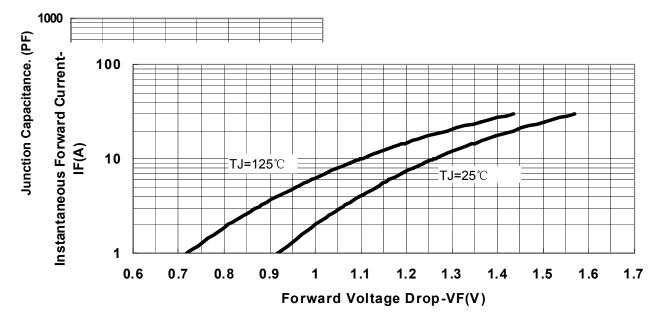


Fig.3-Typical Forward Voltage Drop Characteristics



Technical Data Data Sheet N0265, Rev. -

Green Products

DISCLAIMER:

1- The information given herein, including the specifications and dimensions, is subject to change without prior notice to improve product characteristics. Before ordering, purchasers are advised to contact the SMC - Sangdest Microelectronics (Nanjing) Co., Ltd sales department for the latest version of the datasheet(s).

2- In cases where extremely high reliability is required (such as use in nuclear power control, aerospace and aviation, traffic equipment, medical equipment, and safety equipment), safety should be ensured by using semiconductor devices that feature assured safety or by means of users' fail-safe precautions or other arrangement.

3- In no event shall SMC - Sangdest Microelectronics (Nanjing) Co., Ltd be liable for any damages that may result from an accident or any other cause during operation of the user's units according to the datasheet(s). SMC - Sangdest Microelectronics (Nanjing) Co., Ltd assumes no responsibility for any intellectual property claims or any other problems that may result from applications of information, products or circuits described in the datasheets.

4- In no event shall SMC - Sangdest Microelectronics (Nanjing) Co., Ltd be liable for any failure in a semiconductor device or any secondary damage resulting from use at a value exceeding the absolute maximum rating.

5- No license is granted by the datasheet(s) under any patents or other rights of any third party or SMC - Sangdest Microelectronics (Nanjing) Co., Ltd.

6- The datasheet(s) may not be reproduced or duplicated, in any form, in whole or part, without the expressed written permission of SMC - Sangdest Microelectronics (Nanjing) Co., Ltd.

7- The products (technologies) described in the datasheet(s) are not to be provided to any party whose purpose in their application will hinder maintenance of international peace and safety nor are they to be applied to that purpose by their direct purchasers or any third party. When exporting these products (technologies), the necessary procedures are to be taken in accordance with related laws and regulations..