

Please be informed that the data shown in this PDF Document is generated from our Online Catalog. Please find the complete data in the user's documentation. Our General Terms of Use for Downloads are valid (http://phoenixcontact.com/download)

Plug component, Nominal current: 125 A, Rated voltage (III/2): 1000 V, Number of positions: 6, Pitch: 15 mm, Connection method: Screw connection, Color: green, Contact surface: Silver



### **Product Features**

- Low insertion and withdrawal forces for user-friendly device connection
- Migh-capacity plugs with a current carrying capacity of up to 125 A and a connection capacity of 35 mm<sup>2</sup>, solid
- ☑ Unlimited 600 V UL approval
- Standard with screw flange for reliable connection even in applications subject to vibration
- Maximum contact reliability due to integrated double steel spring



## Key Commercial Data

Packing unit	1 pc
Minimum order quantity	25 pc
Weight per Piece (excluding packing)	114.0 g
Custom tariff number	85366990
Country of origin	Poland

## Technical data

#### Dimensions

Length	50.3 mm
Height	40 mm
Pitch	15.00 mm
Dimension a	75 mm

#### General

Range of articles	PC 35 HC/STF
Insulating material group	I
Rated surge voltage (III/3)	8 kV



## Technical data

### General

Rated surge voltage (III/2)	8 kV	
Rated surge voltage (II/2)	8 kV	
Rated voltage (III/3)	1000 V	
Rated voltage (III/2)	1000 V	
Rated voltage (II/2)	1000 V	
Connection in acc. with standard	EN-VDE	
Nominal current I <sub>N</sub>	125 A	
Nominal cross section	35 mm <sup>2</sup>	
Maximum load current	125 A	
Insulating material	PA	
Flammability rating according to UL 94	V0	
Stripping length	20 mm	
Number of positions	6	
Screw thread	M5	
Tightening torque, min	2.5 Nm	
Tightening torque max	4.5 Nm	
Note	Tightening torque $\leq$ 25 mm <sup>2</sup> is 2.5 Nm, > 25 mm <sup>2</sup> is 4.5 Nm	

### Connection data

Conductor cross section solid min.	0.5 mm <sup>2</sup>
Conductor cross section solid max.	35 mm²
Conductor cross section flexible min.	0.5 mm²
Conductor cross section flexible max.	35 mm²
Conductor cross section flexible, with ferrule without plastic sleeve min.	1 mm <sup>2</sup>
Conductor cross section flexible, with ferrule without plastic sleeve max.	35 mm <sup>2</sup>
Conductor cross section flexible, with ferrule with plastic sleeve min.	1.5 mm <sup>2</sup>
Conductor cross section flexible, with ferrule with plastic sleeve max.	35 mm <sup>2</sup>
Conductor cross section AWG min.	20
Conductor cross section AWG max.	2
2 conductors with same cross section, solid min.	0.5 mm²
2 conductors with same cross section, solid max.	6 mm <sup>2</sup>
2 conductors with same cross section, stranded min.	0.5 mm²
2 conductors with same cross section, stranded max.	6 mm <sup>2</sup>
2 conductors with same cross section, stranded, ferrules without plastic sleeve, min.	0.5 mm²
2 conductors with same cross section, stranded, ferrules without plastic sleeve, max.	4 mm <sup>2</sup>
2 conductors with same cross section, stranded, TWIN ferrules with plastic sleeve, min.	0.5 mm²



## Technical data

### Connection data

2 conductors with same cross section, stranded, TWIN ferrules with plastic sleeve, max.	6 mm <sup>2</sup>
Minimum AWG according to UL/CUL	16
Maximum AWG according to UL/CUL	2

## Standards and Regulations

Connection in acc. with standard	EN-VDE
	CUL
Flammability rating according to UL 94	V0

## Classifications

## eCl@ss

eCl@ss 4.0	272607xx
eCl@ss 4.1	27260701
eCl@ss 5.0	27260701
eCl@ss 5.1	27260701
eCl@ss 6.0	27260704
eCl@ss 7.0	27440402
eCl@ss 8.0	27440309

#### ETIM

ETIM 3.0	EC001121
ETIM 4.0	EC002638
ETIM 5.0	EC002638

### UNSPSC

UNSPSC 6.01	30211810
UNSPSC 7.0901	39121409
UNSPSC 11	39121409
UNSPSC 12.01	39121409
UNSPSC 13.2	39121409

## Approvals

## Approvals

#### Approvals

UL Recognized / CUL Recognized / VDE Gutachten mit Fertigungsüberwachung / CCA / IECEE CB Scheme / EAC / CULus Recognized



٦

٦

# Printed-circuit board connector - PC 35 HC/ 6-STF-15,00 - 1762631

## Approvals

Ex Approvals

Approvals submitted

## Approval details

Γ

Г

		В	С
mm²/AWG/kcmil	16-12	16-2	16-2
Nominal current IN	20 A	115 A	115 A
Nominal voltage UN	600 V	600 V	600 V

cUL Recognized			
		В	С
mm²/AWG/kcmil	16-12	16-2	16-2
Nominal current IN	20 A	105 A	105 A
Nominal voltage UN	600 V	600 V	600 V

VDE Gutachten mit Fertigungsüberwachung	
mm²/AWG/kcmil	0.5-35
Nominal current IN	125 A
Nominal voltage UN	1000 V

CCA



## Approvals

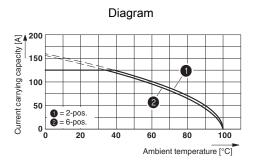
Γ

IECEE CB Scheme	
Nominal current IN	125 A
Nominal voltage UN	1000 V

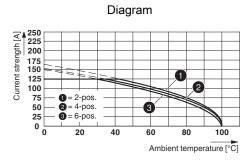
EAC

cULus Recognized

## Drawings

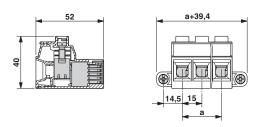


Type: PC 35 HC/...-STF-15,00 with PC 35 HC/...-GF-15,00



PC 35 HC/..-STF-15,0 with IPC 35 HC/..-STGF-15,0 Derating curve, representation based on DIN EN 60512-5-2:2003-01 Connected conductor cross section = 35 mm<sup>2</sup> Reduction factor = 0.8 Number of positions: see diagram

**Dimensional drawing** 





Phoenix Contact 2015  $\ensuremath{\mathbb{C}}$  - all rights reserved http://www.phoenixcontact.com