
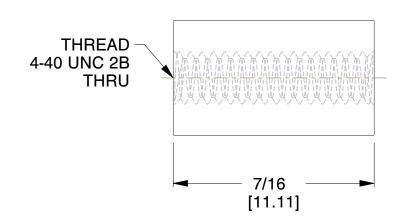
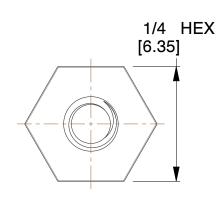
REV	CHANGE	DATE	DRN	СНК
	Drawn	01/31/16	SJ	Т







NOTES:

- 1. Material: Aluminium 2. Finish: Clear Iridite
- 3. ASME Y14.5M 2009
- 4. All Drawing Dimensions are in Inches [mm]5. Unless otherwise specified; Edge Breaks, Radii or Countersinks 0.005-0.015



95 Silvermine Rd., Seymour CT 06483 Tel: 203-888-2133, Fax: 203-888-9860

This Drawing is the Property of RAF. It contains confidential, proprietary information that is RAF property. Do not disclose to or duplicate for others except as authorized by RAF.

TOLERANCES ALL DIMENSIONS ARE INCHES (UNLESS OTHERWISE SPECIFIED) METALLIC

LENGTHS </=: 6 INCHES ± 0.005

LENGTH >: 6 INCHES ± 0.010

DIAMETERS: ± 0.005 NON-METALLIC LENGTH: ±0.010 DIAMETERS: ± 0.010

INTERNAL THREADS:
MINIMUM THREAD DEPTH

COMPONENT

2103-440-AL

1/4 HEX FEMALE STANDOFFS

SCALE 4.00 SHEET 1 of 1

STANDOFFS